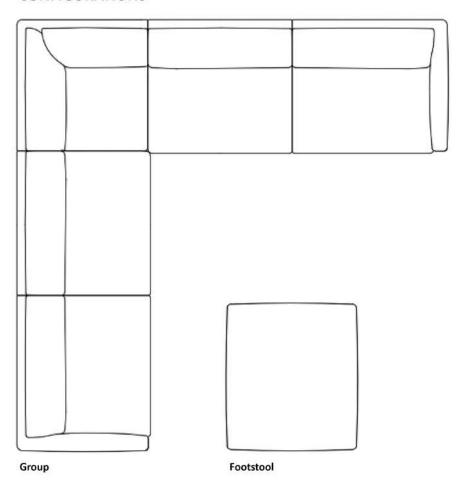
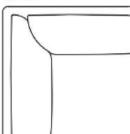



CONFIGURATIONS




Corner



1 Seater



LHF/RHF Corner



SPECIFICATIONS

Frame: Local Hardwood and Plywood

Feet Material: Ash

Seat Suspension: S Spring and Elastic Webbing

Back Suspension: Elastic Webbing
Arm Suspension: Elastic Webbing
Seat Cushion Filling: Foam and Fibre Sheet
Back Cushion Filling: Feather Mix Fibre

Removable Arms: No Removable Feet: Yes Feet: -

FINISHES

Leather: Tier 1 - Classic, Hand Tipped, Super Soft, Togo Tipping, Tumble Waxed,

Volcano, Winston.

Tier 2 - Antique, Biker, Deep Sheen, Gravel, Natural Washed, Old Glove,

Ponderosa, Riders, Toro, Vintage.

Fabric: Tier 1 - Acrylic Wool-Blend Linen, Dusky Velvet, Forest Basket Weave,

Himalaya, Jacquard Boucle, Mixt Linen, Native Linen, Pacific Basket Weave, Perforamnce Thin Chenille Yarn Dyed, Performance Dobby Hemp Blend,

Performance Native Linen, Rustic Velvet, Stratus Linen.

Tier 2 - Bamboo Linen, Breeze Linen, Cloud Boucle, Cotton Velvet,

Performance Acrylic Wool Blend, Performance Bamboo Linen, Performance Forest Woven Linen, Performance Mixt Linen, Performance Solutioned

Acrylic, Performance Stratus Linen, Royal Velvet, Weighty Pure.

PRICING	LEATHER		FABRIC			
	Tier 1	Tier 2	Tier 1	Tier 2		
1 Seater		i i				
Corner						
LHF/RHF Corner						
Footstool						
Group						

DIMENSIONS

	w	D	н	A.H[1]	S.W ^[2]	S.D[3]	S.H[4]	K.G
1 Seater	132	114	87	66	122	69	46	45
Corner	110	110	87	66	66	66	46	47
LHF/RHF Corner	132	113	87	66	116	69	46	51
Footstool	129	98	46	*		(* 0	-	29
Group	374	374	87	66	304	69	46	239

Group includes LHF/RHF Corner + 1 Seater + Corner + 1 Seater + LHF/RHF Corner

