MONATE





Bearing structure, arms and backs are made of pinewood, plywood and wood-panelled class E1 of different thicknesses.

The springing of the back and the seat is guaranteed by polypropylene elastic belts, fixed inside the base, completed by slabs of polyurethane foam padding crushproof (with different densities) covered with polyester wadding.

Marks, grain variations, insect bites, healed scars, wrinkles and veins prove the life of the animal, enhancing the natural look of the furniture.

Any creases of the coverings are in tolerance and are part of natural aging of the furniture, therefore cannot be considered a fault.

The model is a soft seat design sofa and requires re-dressing after every use to avoid premature wear and tear.

The sofa can be customized in size and details.

Technical Specifications

INTERIORS	Arm	Seat	Back cushion
Foam	4	✓	
Foam whit a pocket springs			
Polyester			4
Feather			
Feather with a foam core			
FEATURES	Arm	Seat	Back cushion
Fixed	4	✓	4
Removable			
FEET	Feet	Slide	Base
Wood			
Metal			
Upholstered			
Plastic	4		

FUNCTIONS		FINISHING
✓ Reclining system	Bed	Piping
Sliding system on Seat cushion	Removable cover	✓ Contrast stitching
Sliding system on back cushion	Detachable arm	Edge to Edge stitching
Adjustable headrest	Audio system	Double weld
Adjustable arm		

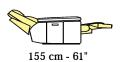
Measurements



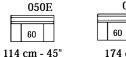
27 cm - 11"



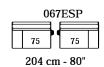


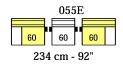


Not modular versions

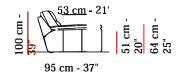












Not modular versions

- Height feet standard = 6cm - 2"

